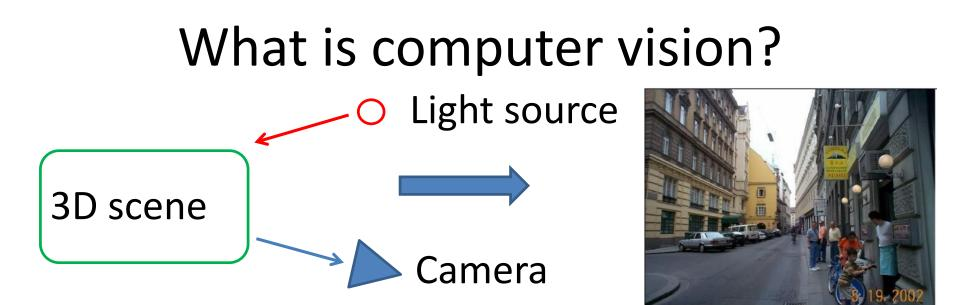
#### Introduction to Computer Vision

Srikumar Ramalingam School of Computing University of Utah srikumar@cs.utah.edu

#### **Course Website**

http://www.eng.utah.edu/~cs6320/



- Same image can not be captured twice
  - viewpoint, scene, and lighting changes
- What led to this image? (some kind of detective work!)
  - geometry, objects (humans, cars), lighting, camera pose
- "Vision is putting the toothpaste back into the tube" John Mayhew

## What can you infer?



- Where is this photo taken?
- When was this photo taken?
- What is the height of the photographer?

#### Applications of computer vision



Autonomous driving



Health



Factory automation







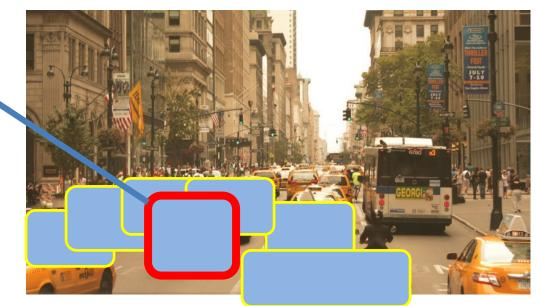
Gaming

Home appliances (camera + vacuum cleaner)

Surveillance

# Is autonomous driving hard?

- Location
- Path planning
- Surroundings
- Predicting the behavior of neighbors
  - recursive!



# Mobileye




[Image courtesy: Mobileye]

Provides several functionalities like pedestrian collision warning, lane departure warning, etc.

### Google Earth



#### High resolution 3D model



#### Aerial image with roads marked

[Courtesy: Google Earth and Maps]

#### Face detection



[Image courtesy: Szeliski]

• Most digital cameras can detect faces now.

[Paul Viola and Michael Jones, 2001]

# Reconstructing the interiors of museums for Google Earth



Jianxiong Xiao and Yasutaka Furukawa

# **Exploring Image Collections in 3D**



Microsoft Photo Tourism Project Noah Snavely, Steve Seitz, and Rick Szeliski

#### Microsoft Kinect: Gaming and beyond

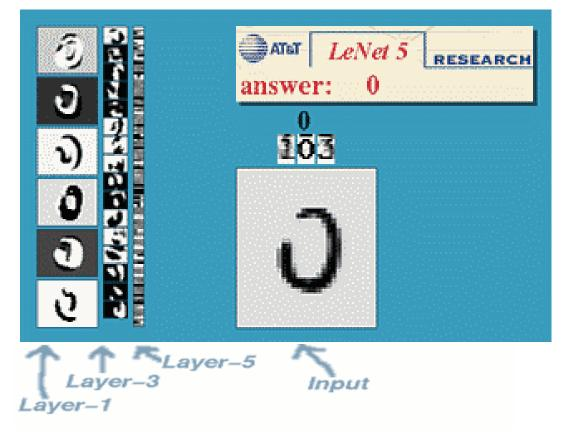


Depth image

Segmented body parts

[Shotton et al. 2011]


# **Optical character recognition (OCR)**



[Image courtesy: <u>http://yann.lecun.com/exdb/lenet/</u> Digit Recognition, AT & T Labs]

Applications of OCR: reading checks, postal addresses, assisting blind people, reading number plates, etc.

# Interpretation of images from social networks



(a) classification


(b) detection

(c) segmentation

[Image courtesy: Facebook]

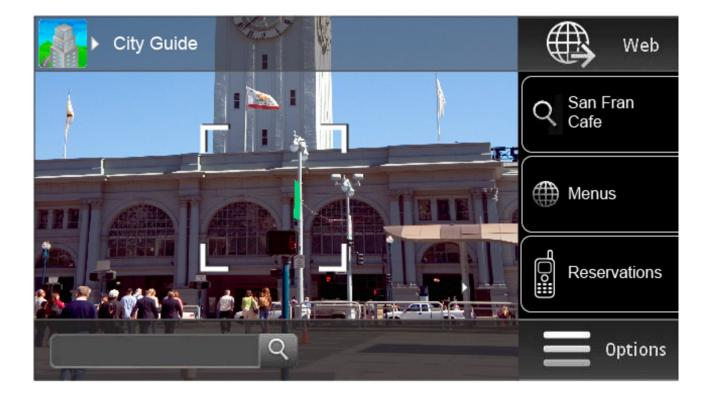
~1.6 billion people and growing fast!

#### Face authentication can not be fooled




[www.sensiblevision.com]

#### Object recognition (in mobile phones)



Point and Find App, Nokia

# 3D Modeling from a collection of Images



[From Debevec's PhD Thesis: The Campanile Movie]








The Bullet Time: The Matrix

#### **Sports Analysis**



• Some kind of tracking of players and balls!

[http://www.hawkeyeinnovations.co.uk/]

#### StreetScore



[https://www.media.mit.edu/projects/streetscore/overview/]

# Amazon Go checkout-free convenience store opens to public



• Uses computer vision and deep learning technologies

# Facebook's efforts in fighting video piracy

• How to automatically identify the right owners of media content shared without permission?

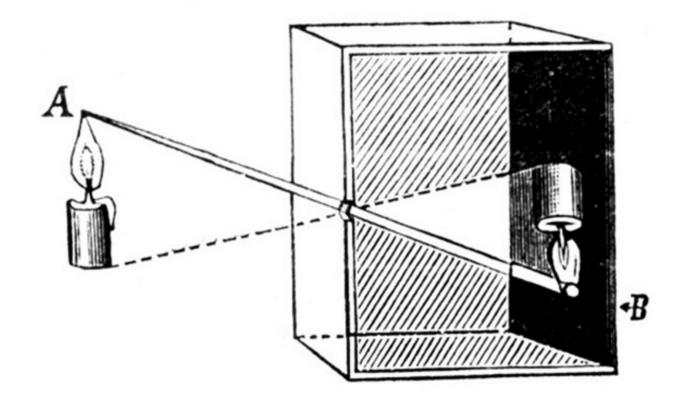
# Fight against fake news – Google and Facebook



Charlie Hebdo march in Paris: Some people were edited out of the photo. Source: blogs.mathworks.com


• How to detect image tampering?

#### **Camera Models and Image Formation**



 Camera obscura, pinhole model, projection of 3D scene on 2D images, etc.

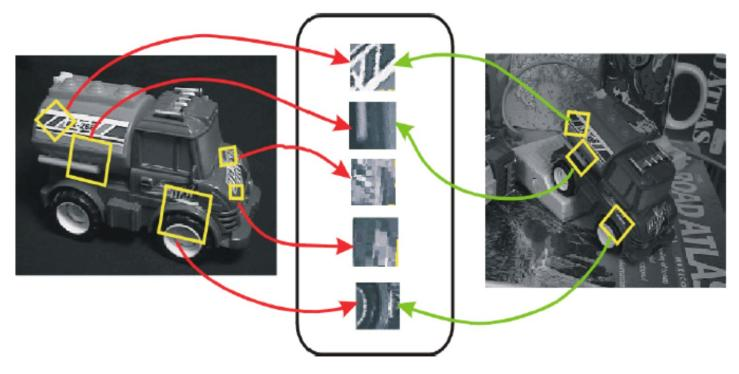
#### Feature detectors and matching



Keypoint matching under varying illumination

Basic understanding of keypoints, feature descriptors, and matching

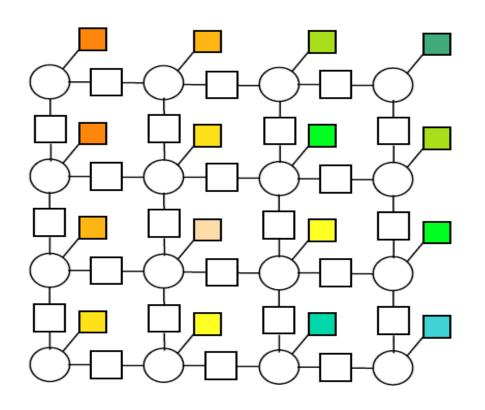
#### Feature detectors and matching



Keypoint matching under varying viewpoints

Basic understanding of keypoints, feature descriptors, and matching

### Inference problems





Goal: find most probable interpretation of scene

#### [Courtesy: J. Yedidia]

• Inference on Markov Random Fields

#### Simple Segmentation problems with 2labels



[Boykov and Jolly'2001, Rother et al. 2004]

### Multi-label problems



Left Camera Image

Right Camera Image

Dense Stereo Result

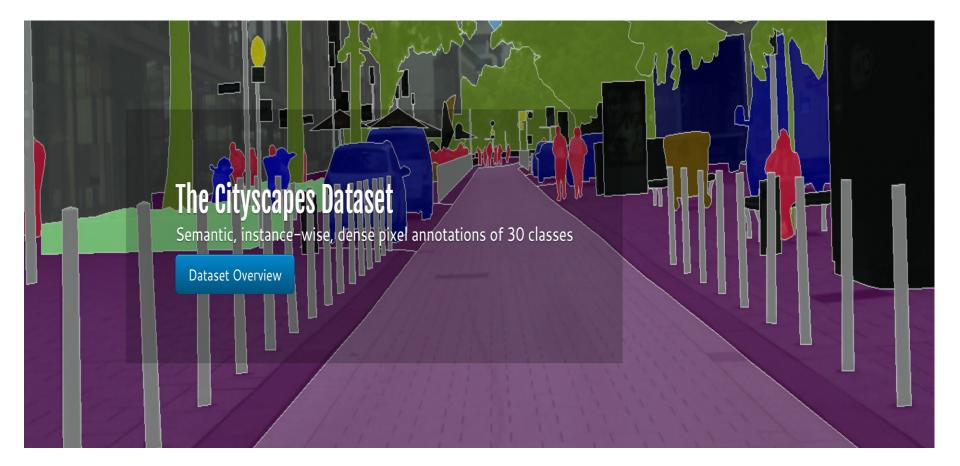
• Choose the disparities from the discrete set: (1,2,...,L)

#### Human Detection



[Dalal and Triggs, 2005]

#### **Object Class Segmentation**



### **Deep Neural Networks**

old output layer

hidden layer new output layer input layer (784 neurons)

http://neuralnetworksanddeeplearning.com/

 We will discuss some of the basics and learn to use the existing deep learning packages such as caffe or tensorflow.

# Homework 1

- Line detection
- Segmentation
- Stereo Reconstruction


#### Line Detection



Goal : Given an image, extract the line segments from it.

# Image Filtering

- Operation on image neighborhood and small ...
  - "mask", "filter", "stencil", "kernel"
- Linear operations within a moving window





# Examples 1

0 0 0 0 1 0 0 0 0



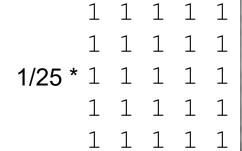






# Examples 2

1 1/9\* 1 1 1 1 1 1







# **Derivative Example**

-1

 $\left( \right)$ 

1


 $\left( \right)$ 

 $\bigcap$ 





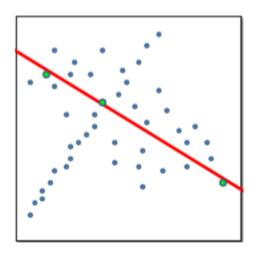
## Canny edge detection

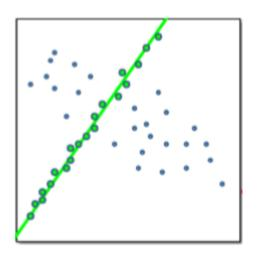


• Single command in Matlab:

Img = imread('lineDetectionImage.bmp'); Iedge = edge(rgb2gray(Img),'canny',0.1);


## Line Fitting





• Select 2 points randomly and obtain a line equation. Check the # of points that lie on this line. Iteratively find line segments that have sufficient # of points.

#### Segmentation



Left: Original Image, Right: Segmentation mask for the sky (White corresponds to Sky, and Black corresponds to non-sky region).

• Loop over every pixel in the image and if the three components (R,G,B) lie within the specified range, treat it as sky and give White color (255,255,255). Otherwise treat it as non-sky and give black color (0,0,0).

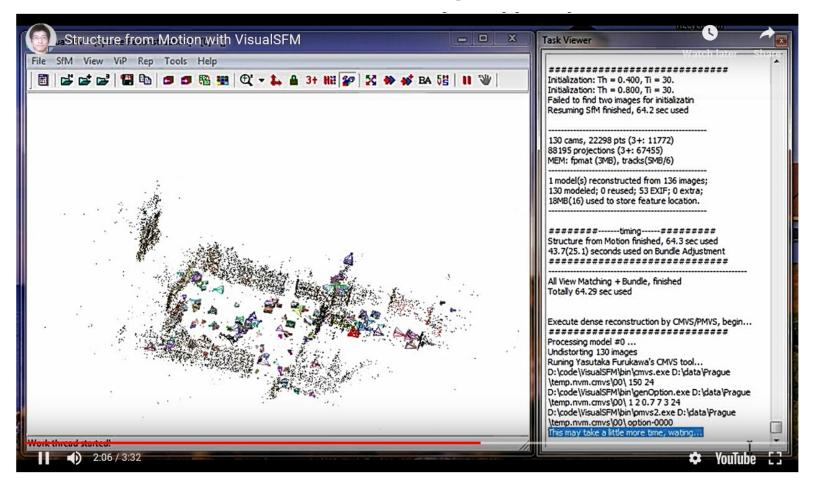
#### **Stereo Reconstruction**



Left: left image, Middle: right image, Right: Disparity map (white corresponds to large disparity and darker gray regions correspond to small disparity values). We searched for disparity values ranging from 1 to 50 for each pixel.

Simple Stereo : For every pixel in the left image, we search for the corresponding pixel in the right image at the same vertical height that provides the best NCC score.

### VisualSFM : A Visual Structure from Motion System



Source: http://ccwu.me/vsfm/

# Thank You!