
CS 5964

Sound Design, Music, and Recording



No one will listen to a bad recording, no matter how pretty the pictures.

A bad soundtrack is #1 reason most student films fail in festivals.

Sound Philosophy

- Sound affects everything, changes the viewing experience
- The other half (the better half?); Some say sound is 60% of the experience
- Another dimension and aspect of storytelling (The Wrestler)
- Sets emotional tone
- Sound designer or director of sound (DS) position



<u>2 Philosophies</u>

1.) Complimentary/Reinforces

- Aims for realism
- Music fits the mood--Star Wars, Gone With the Wind, Top Gun, Gladiator--Howard Shore, John Williams; Wagner's "Flight of the Valkyries" in Apocalypse Now
- Sound effects reflect the 'reality' of the film
- We hear what we expect... more emotional, more comfortable?





2 Philosophies

2.) Impressionistic/Ironic/Contrasts

• More expressionistic

 Music works in counterpoint (contrapuntal) to the image, adding another dimension: Dr. Strangelove (opening and closing sequences), Beethoven's funeral march rather than Brahms' wedding to actual wedding scene



- Sound effects vary from perceived reality-exaggerate or replace the actual sound (Moulin Rouge, cartoons--Mickey Mousing)
- We are 'unsettled' by the conflict of sound and image... more intellectual, stimulating?

<u>Diegetic vs. Non-Diegetic</u>

- Diegetic is sound that is motivated by and exists within the scene; source is visible
 - Dialogue of characters; Sound of objects in scene; Music from band or radio
 - Ex.--Apocalypse Now: radio starts as diegetic source and gradually switches to non-diegetic
 - Broken Flowers

- Non-Diegetic does not exist within the scene and is not visible
 - Voice-Over/Narration
 - Sound effects added for dramatic effect
 - Music
- Most music is non-diegetic

<u>Elements of a Soundtrack</u>

1.) Voice

- Dialog
- Interview
- Narration (voice-over)





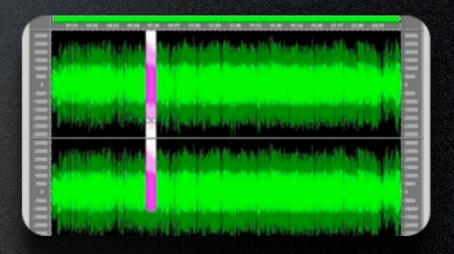
Live Sound Only (recorded on set)

<u>Elements of a Soundtrack</u>

2.) Sound Effects (SFX)

- Live recording on set
- Foley in studio (also known as men in tights)
- Lots of free SFX/music online:
 - www.soundsnap.com
 - www.sonomic.com





Live Sound & Sound FX

<u>Elements of a Soundtrack</u>

3.) Music

- Music for movie vs. Movie for music (music video)
- Iconic music (well-known tunes hazardous and can take over your piece)
- Pre-Recorded: Classical, Jazz, Rock/Pop; Regional, etc...
- Composed (specifically for film)
- Lots of free SFX/music online:



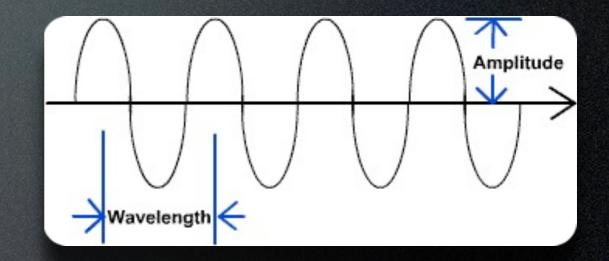




Complete Soundtrack with Music

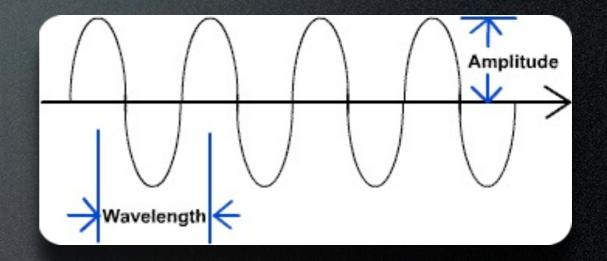
CHARACTERISTICS

- Amplitude or loudness
- Wavelength--distance from one crest to another
- Frequency--rate at which the waves pass a given point
- Pitch--the higher the frequency becomes, the higher the pitch we hear



CHARACTERISTICS

- Human ear can normally hear sounds in the 20 Hz to 20,000 Hz (20 kHz) range
- 20 Hz--lowest hum or rumble our ears can detect
- 20 kHz--highest pitch perfectly good ears can hear



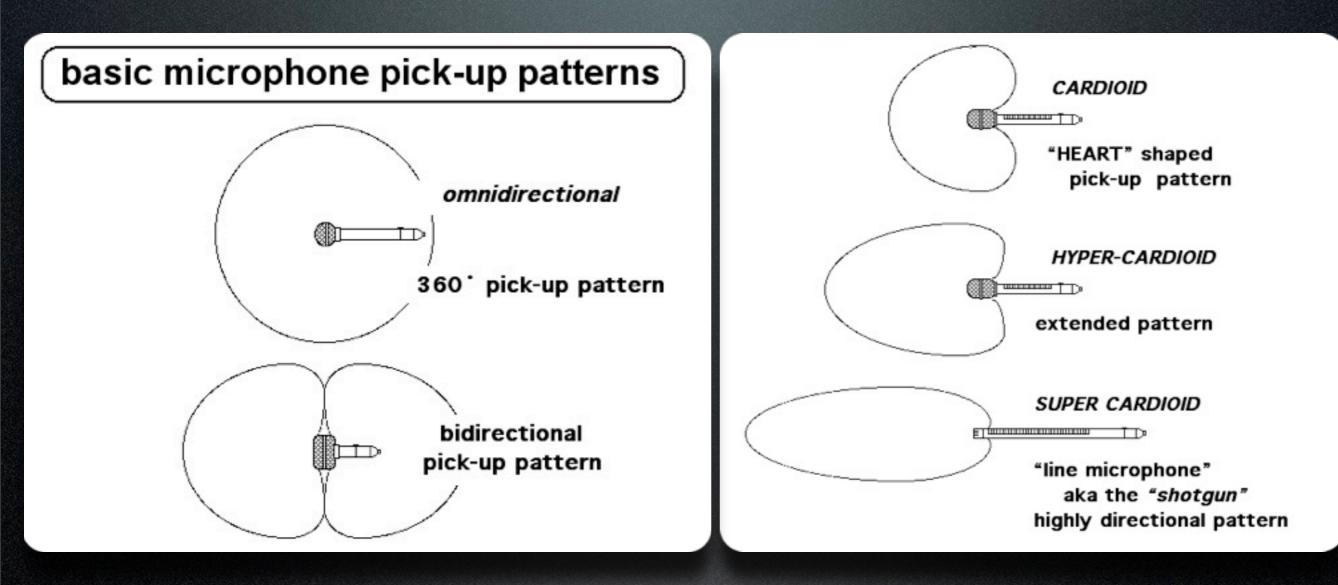
Sound Recording Equipment

- Most microphones you will encounter are omnidirectional
- Omni-directional
 - pick up sound equally from all directions
 - designed to be used in close range
 - don't pick up too much background noise





Sound Recording Equipment



• Other mic options

Wednesday, February 25, 2009

Sound Recording Equipment

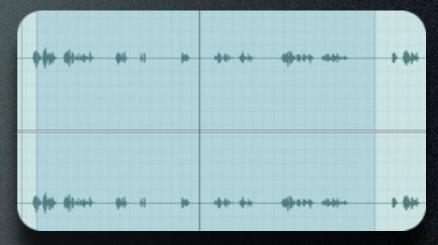
- From analog tape to digital recorders
- Tapes have an inherent 'sound' that came with the material
- Digital tends to be quieter and cleaner (though some prefer analog)





Recording Sound

- Signal to noise ratio
 - Distant from mic vs. close to mic audio waveform patterns
 - Ambient noise patterns
- 3 ways to get better sound
 - Move mic closer to source (45° angle to avoid pop)
 - Record in a quiet place, or a place appropriate for the sound
 - Record ambient Sound and lay it on a separate track



Thin




Good



Recording Sound

- Stop and listen to your environment
- Every place has it's own ambient sound, or background noise
- Try to eliminate 'noise' from things like heating/cooling systems, computers, refrigerators, the television in the next room, traffic, etc...
- Record all dialog in the same place so ambient is the same
- Record at least 30 sec. of ambient that can be looped
- Wear headphones to hear what's recorded!!!







Live "Recording" – 30 secs. of room tone Why they say "quiet on the set"

Recording Sound

- Watch your meters to be sure your level is not too high or too low
- Get a nice solid level so you don't have to amplify in the software

Peak meter (for digital)



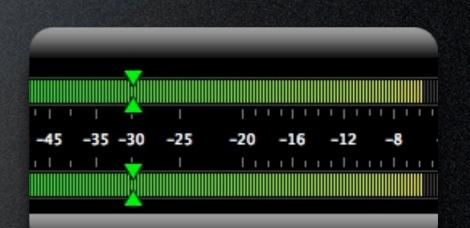
VU Meter (for analog)

- Good levels top around the -12 (green) to -6 (yellow) on a peak meter
- Peaking in the red should be avoided

Manipulation & Post

- Built-in effects
 - EQ
 - Reverb
- Speed changes
 - Chip and Dale
 - Slow mo
- Adjust levels for voice
- Mixing sound
 - Last thing you do for a film, is watch the meters





Peak meter (for digital)

<u>Organizing Tracks</u>

V1	Video
A1	Dialogue1st character
A2	Dialogue2nd character
A 3	Sound FX
A4	Sound FX
A5	Ambient
A6	Music

Dip levels for music during dialog

CLOSING WORDS

- Microphones don't have a brain; you have to do the thinking for them
- Sound is a completely different storytelling device; use it to tell your story
- Don't just throw Top Gun music to every jet plane scene you have, or the latest pop ballad to every love scene; think about what the music does for the piece